Installation Instructions:

Ensure within aperture is clean and free of debris, loose cement, and remove all dust from surfaces requiring installation.

Detail A - 20mm wide x 25mm depth annular to combustible pipes within drylined walls up to 120 minutes integrity & insulation.

1. Select correct size polyethylene backer to tightly fit into minimum 20mm

2. Form a ring around the pipe with polyethylene backer and fix the two ends together with tape, slide along the pipe into the opening to form a 25mm deep recess to the front of wall.

3. Fill recess until flush with wall and trowel smooth.

4. Repeat to the opposite side of the wall.

PipeType	Diameter mm	Thickness mm	Rating
PVC	40	1.9	
	125	4.8	El 120
	125	8.2	
PE	40	3.7	El 120
	110	3.4	E 120190
	110	6.6	El 120
ABS	40	2.7	El 120
	114.3	7.2	E 120190
	1143	11.3	EI 120 60

Detail B, D & E - 300×100 aperture within partition up to 120 minutes integrity & insulation suitable for cables and combustible pipes up to 63mm

1, Ensure services are 20mm minimum from edge of opening, pipes and cable bunches 20mm apart.

2. Fill void with 33kg/m3 rock mineral fibre to from a 25mm recess to plasterboard face.

PenetrationType	Туре	Diamm	Rating	
Cable Bundle	Type F	40 mm	El 120 190	
	Type A1		El 120	
	Type A2			
Cable	Type A3			
	Type F			
	Туре В			
PipeType	Diamm	Thickness		
HDPE with 15mm Cooper	63	5.8	El 120	
HDPE Gas Pipe	63	5.8	El 120	

Detail C - 20mm wide x 25mm deoth annular to insulated non-combustible pipes.

1. Install as details A

PipeType	Diamm	Thickness mm	Insulation	Rating
Copper/Steel	15	0.7 to 14	30m Glass Fibre	EI 120
	160	2 to 14		El120 190
Copper/Steel	40	0.7 to 14	33mm Nitrile	El 120
	160	2 to 14		EI 120 I30
Copper/Steel	15	0.7	N/A	EI 120 160

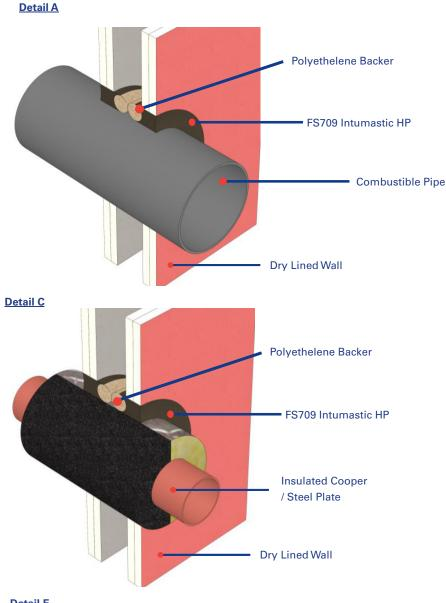
Detail F - 600 x 140 aperture within partition up to 120 minutes integrity & insulation suitable for full en cable set.

1. Install as details B,D & E

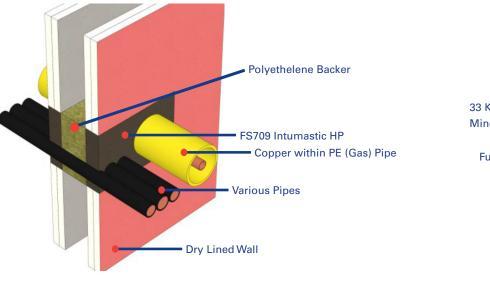
Construction

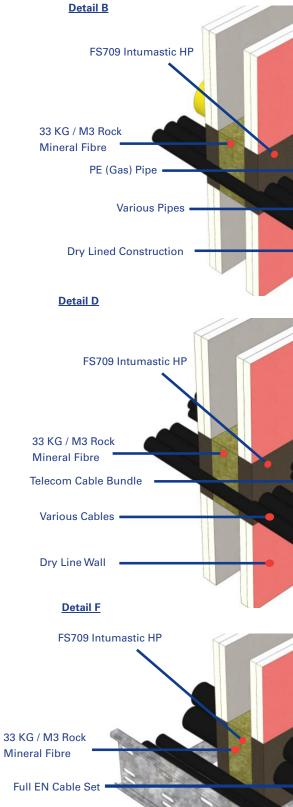
Products Group Furope

PenetrationType	Туре	Sizemm	Rating
Cable Ladders/Trays		Up to 500mm	Up to El 120
Full EN Cable Set	Various		Up to El 120



Detail E





Cable Tray

Dry Line Wall

The published fire ratings have been achieved by following the instructions set out above. Use of alternative components or deviations from the instructions in anyway will remove Nullifire from any design liability. Nullifire will not accept responsibility for the consequences of the using our products in applications or provide the charge of the second of the seco The inform







Test Information:

Test: BSEN 136-1: 1999, BSEN 1366-3:2009, BSEN:1366-4:2006 +A1:2020

Test Reference WF375063

Products:

FS709 Intumastic HP

Scenario:

Annular Penetration Seals

Penetrations:

Various

Construction:

50mm C stud at 600mm centres, with 2 layers of 12.5mm type F plasterboard each side of wall. Applicable to insulated, non insulated flexible wall construction from 100mm thickness and thicker.





Nullifire details will only perform to the substrates performance capabilities. This applies to fire and acoustic. It is the responsibility of the purchaser to ensure suitability. If in doubt call technical.

Drawing Title:

FS709 Intumastic HP to various penetrations within plasterboard

Drawing Reference No:

PS-008

A3